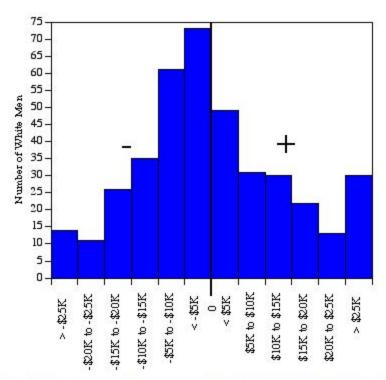
# General Campus White Men

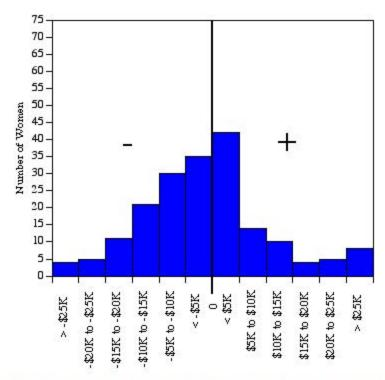
October 2002



Residuals (predicted - actual salary) are calculated separately for each academic unit. Standard error ranges from \$10,971 to \$26,695.

## General Campus Women

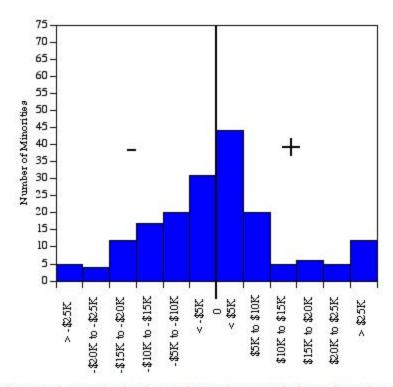
October 2002



Residuals (predicted - actual salary) are calculated separately for each academic unit. Standard error ranges from \$10,971 to \$26,695.

## General Campus Minorities

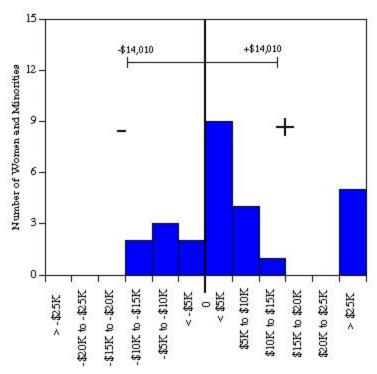
October 2002



Residuals (predicted - actual salary) are calculated separately for each academic unit. Standard error ranges from \$10,971 to \$26,695.

# Claire Trevor School of the Arts: Women and Minorities

October 2002

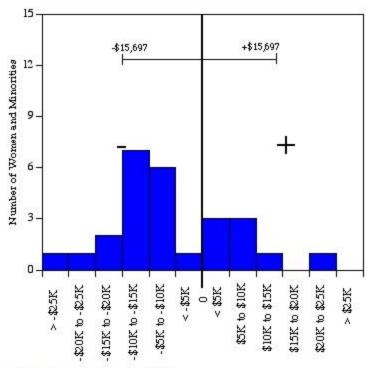


Residual = actual salary - predicted salary Predicted salary = \$3,182,638 + (-\$1,359 \* (year of hire)) + (\$11,657 \* (degree indicator)) + (-\$1,146 \* (degree year)) + (\$948 \* (year of birth))Standard error = \$14,010

## Ladder Rank Faculty Salary Residuals

#### School of Biological Sciences: Women and Minorities

October 2002

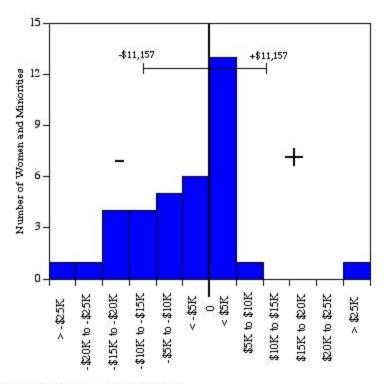


Residual = actual salary - predicted salary Predicted salary = \$3,942,089 + (\$1,077 \* (year of hire)) + (-\$4,003 \* (degree year)) + (\$991\* (year of birth)) Standard error = \$15,697

### Ladder Rank Faculty Salary Residuals

#### The Henry Samueli School of Engineering: Women and Minorities

October 2002



```
Residual = actual salary - predicted salary

Predicted salary = $3,230,327 + ($1,237 * (year of hire)) + ($28,689 * (degree indicator)) +

(-$1,466 * (degree year)) + (-$1,403* (year of birth))

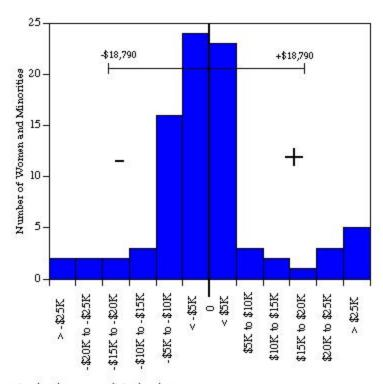
Standard error = $11,157

Sources: Payroll/Personnel System Extract as of 10-31-2002, Academic Personnel, Pay Equity Study.
```

## Ladder Rank Faculty Salary Residuals

#### School of Humanities: Women and Minorities

October 2002



Residual = actual salary - predicted salary

Predicted salary = \$3,619,975 + (\$568 \* (year of hire)) + (-\$4,468 \* (degree indicator)) +

(-\$2,629 \* (degree year)) + (\$285\* (year of birth))

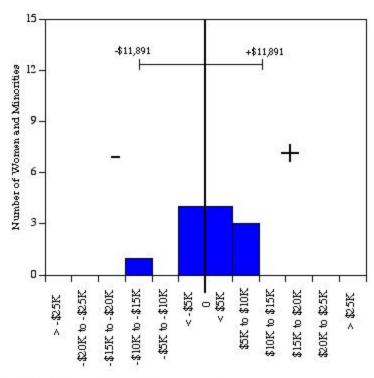
Standard error = \$18,790

Sources: Payroll/Personnel System Extract as of 10-31-2002, Academic Personnel, Pay Equity Study.

Ladder Rank Faculty Salary Residuals

## Information & Computer Science: Women and Minorities

October 2002



Residual = actual salary - predicted salary

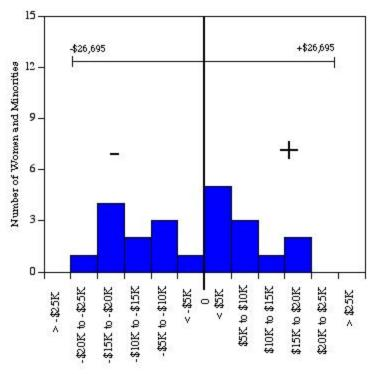
Predicted salary = \$2,687,234 + (\$359 \* (year of hire)) + (-\$1,207 \* (degree year)) + (-\$466\* (year of birth))

Standard error = \$11,891

Ladder Rank Faculty Salary Residuals

#### Graduate School of Management: Women and Minorities

October 2002



```
Residual = actual salary - predicted salary

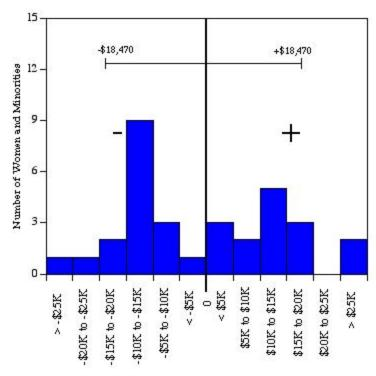
Predicted salary = $761,780 + ($1,132 * (year of hire)) + (-$2,878 * (degree year)) + ($1,443* (year of birth))

Standard error = $26,695
```

### Ladder Rank Faculty Salary Residuals

#### School of Physical Sciences: Women and Minorities

October 2002



Residual = actual salary - predicted salary

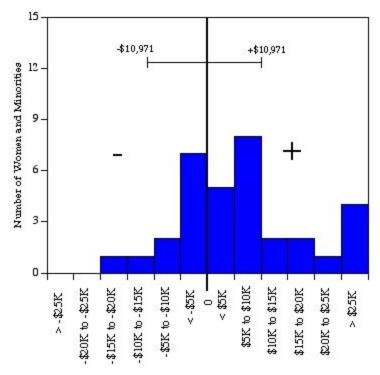
Predicted salary = \$3,438,346 + (\$323 \* (year of hire)) + (-\$2,010 \* (degree year)) + (-\$3\* (year of birth))

Standard error = \$18,470

## Ladder Rank Faculty Salary Residuals

## School of Social Ecology: Women and Minorities

October 2002



Residual = actual salary - predicted salary

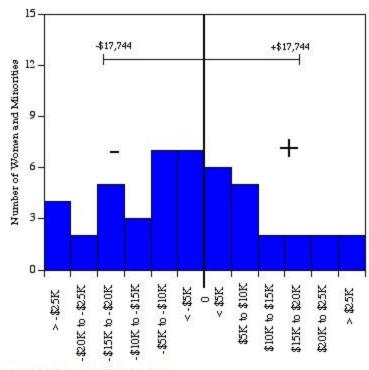
Predicted salary = \$3,425,330 + (-\$288 \* (year of hire)) + (-\$1,174 \* (degree year)) +

(-\$230\* (year of birth)) Standard error = \$10,971

# Ladder Rank Faculty Salary Residuals

## School of Social Sciences: Women and Minorities

October 2002



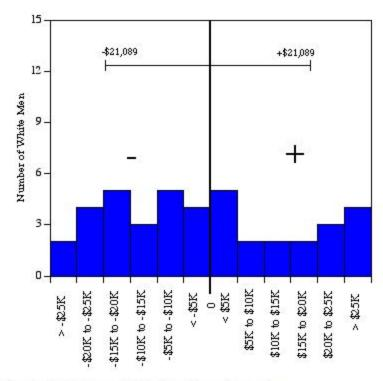
Residual = actual salary - predicted salary

Predicted salary = \$3,217,399 + (\$1,089 \* (year of hire)) + (\$13,808 \* (degree indicator)) + (-\$3,657 \* (degree year)) + (\$988\* (year of birth))

Standard error = \$17,744

## College of Medicine Basic Sciences: White Men

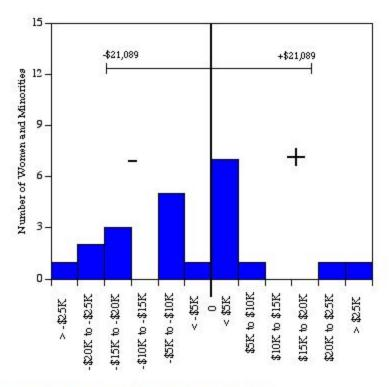
October 2002



Residual = actual salary - predicted salary; base salary only
Predicted salary = \$4,107,378 + (\$1,381 \* (year of hire)) + (-\$1,784 \* (degree year)) +
(-\$1,650\* (year of birth))
Standard error = \$21,089

#### College of Medicine Basic Sciences: Women and Minorities

October 2002



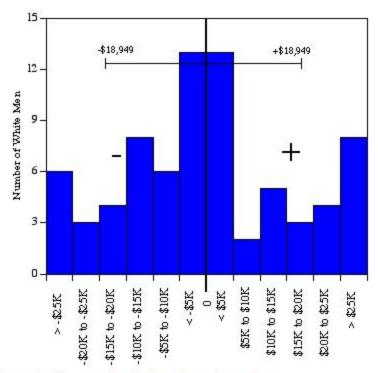
Residual = actual salary - predicted salary; base salary only

Predicted salary = \$4,107,378 + (\$1,381 \* (year of hire)) + (-\$1,784 \* (degree year)) +
(-\$1,650\* (year of birth))

Standard error = \$21,089

### College of Medicine Clinical Sciences: White Men

October 2002



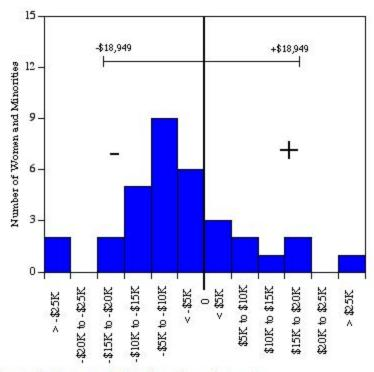
Residual = actual salary - predicted salary; base salary only

Predicted salary = \$4,477,496 + (-\$391 \* (year of hire)) + (-\$386 \* (degree year)) +
(-\$1,458\* (year of birth))

Standard error = \$18.949

# College of Medicine Clinical Sciences: Women and Minorities

October 2002



Residual = actual salary - predicted salary; base salary only

Predicted salary = \$4,477,496 + (-\$391 \* (year of hire)) + (-\$386 \* (degree year)) +
(-\$1,458\* (year of birth))

Standard error = \$18,949